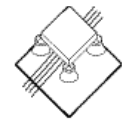




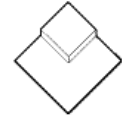
### Installation options



pedestals



sand & gravel



concrete slab



thinset bed



lawn & turf


PORCELAIN PAVERS

# DRIFT

Light grey wood look featuring a straight simulated grain but no prominent knots or other features. Moderately high variation in color and shade across individual pavers.

Moderately textured woodgrain like finish.

Color & Shade Variation:



**V3**  
High shade  
& texture variation

Size:



23 1/2" x 47 1/8"



11 1/2" x 47 1/8"

Thickness:	3/4"
Weight:	9 lb/sq.ft.
Packing:	2 pcs/ctn (24"x24")
Water absorption:	0.1%
Static load (center)	2050 lbf
Slip resistance	R11 (DIN51130)
Frost resistance:	resistant