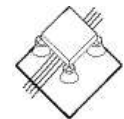




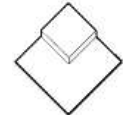
### Installation options



pedestals



sand & gravel



concrete slab



thinset bed




lawn & turf

PORCELAIN PAVERS

# TRAVERTINE - PEARL

Pale grey toned travertine look with prominent veining.  
Individual pavers display moderately high variation mainly in the veining features.  
Very slightly textured antislip surface.

Color & Shade Variation:



**V3**  
High shade  
& texture variation

Size:



23 1/2" x 23 1/2"



23 1/2" x 11 3/4"



47 1/8" x 23 1/2"



11 3/4" x 11 3/4"

Thickness: 3/4"  
Weight: 9 lb/sq.ft.  
Packing: 2 pcs/ctn (24"x24")  
Water absorption: 0.5%  
Static load (center) 2050 lbf  
Slip resistance R11 (DIN51130)  
Frost resistance: resistant