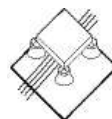




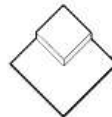
Installation options



pedestals



sand & gravel



concrete slab



thinset bed




lawn & turf

PORCELAIN PAVERS

TITAN

Mid grey with subtle darker grey patches and a slight sparkle from tiny mica flecks. Individual pavers display moderate variation in both lightness/darkness and color. Moderately textured (hammered) surface with a slight directional pattern.

Color & Shade Variation:



V2

Light to moderate variation in shade & texture

Size:



23 9/16" x 23 9/16"

Thickness:	3/4"
Weight:	9 lb/sq.ft.
Packing:	2 pcs/ctn (24"x24")
Water absorption:	<0.1%
Static load (center)	1800lbf
Slip resistance	R11 (DIN51130)
Frost resistance:	resistant