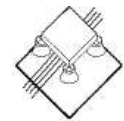




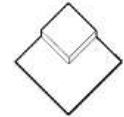
### Installation options



pedestals



sand & gravel



concrete slab



thinset bed



lawn & turf


PORCELAIN PAVERS

# LAPACHO

Mid to dark brown with simulated wood grain, knots and other random features, somewhat similar to natural lpe decking with five 'boards' joined side by side.

Wide ribbed surface.

### Color & Shade Variation:



**V3**

Very high shade & texture variation & random color differences

Size:



23 1/2" x 23 1/2"



47 1/8" x 23 1/2"

Thickness:	3/4"
Weight:	9 lb/sq.ft.
Packing:	2 pcs/ctn (24"x24")
Water absorption:	0.5%
Static load (center)	2050lbf
Slip resistance	R11 (DIN51130)
Frost resistance:	resistant